Query Cost Estimation

CS 4750 Database Systems

[A. Silberschatz, H. F. Korth, S. Sudarshan, Database System Concepts, Ch.15] [C.M. Ricardo, S.D. Urban, "Databases Illuminated, Ch.13]

Spring 2024 – University of Virginia

Review 1: SQL and RA

Consider the following schema statements.

student(ID, name, dept_name, tot_cred)
takes(ID, course_ID, sec_id, semester, year, grade)

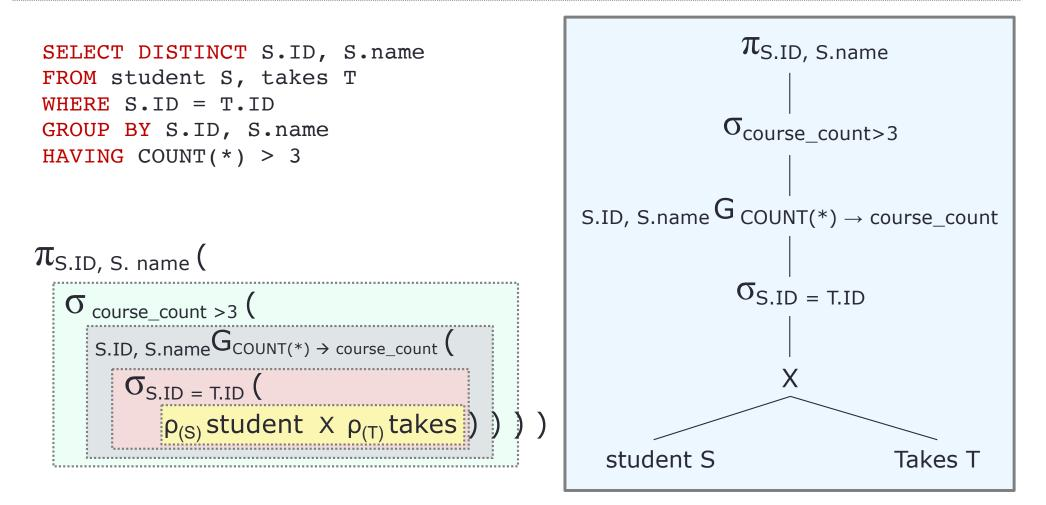
Find IDs and names of all students who have taken more than 3 courses

- 1. Write SQL query
- 2. Draw an RA plan

Review 1: SQL and RA (solution)

student(ID, name, dept_name, tot_cred)
takes(ID, course_ID, sec_id, semester, year, grade)

Find IDs and names of all students who have taken more than 3 courses



Review 2: SQL and RA

Consider the following schema statements.

emp(empno, ename, job, mgr, hiredate, salary, comm, deptno)
dept(deptno, dname, loc)

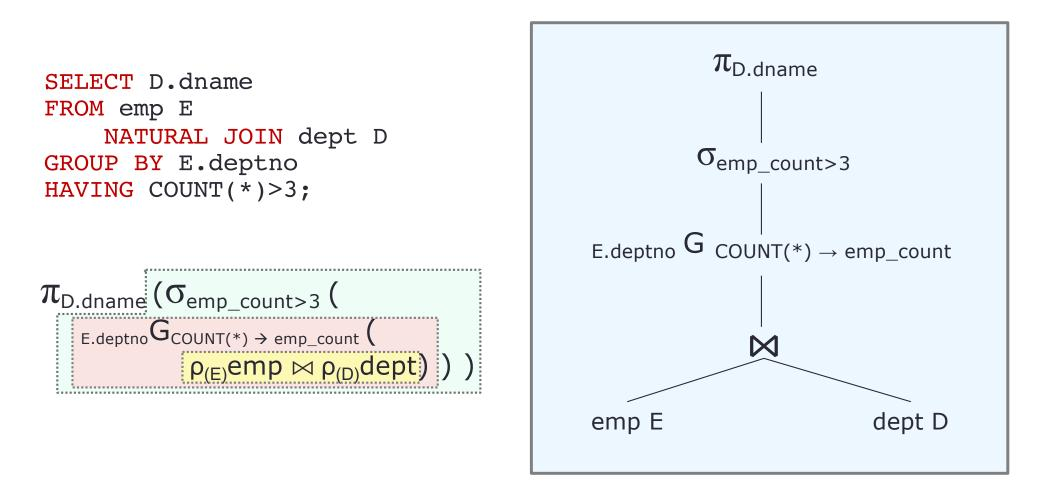
Find the names of departments where more than three employees are working

- 1. Write SQL query
- 2. Draw an RA plan

Review 2: SQL and RA (solution 1)

emp(empno, ename, job, mgr, hiredate, salary, comm, deptno)
dept(deptno, dname, loc)

Find the names of departments where more than three employees are working



Review 2: SQL and RA (solution 2)

emp(empno, ename, job, mgr, hiredate, salary, comm, deptno)
dept(deptno, dname, loc)

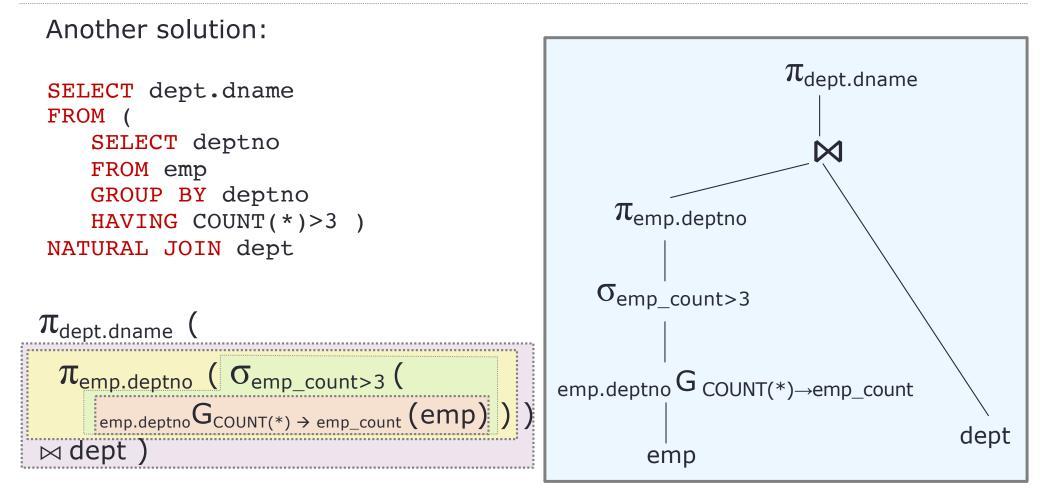
Find the names of departments where more than three employees are working

Can you think of another solution?

Review 2: SQL and RA (solution 2)

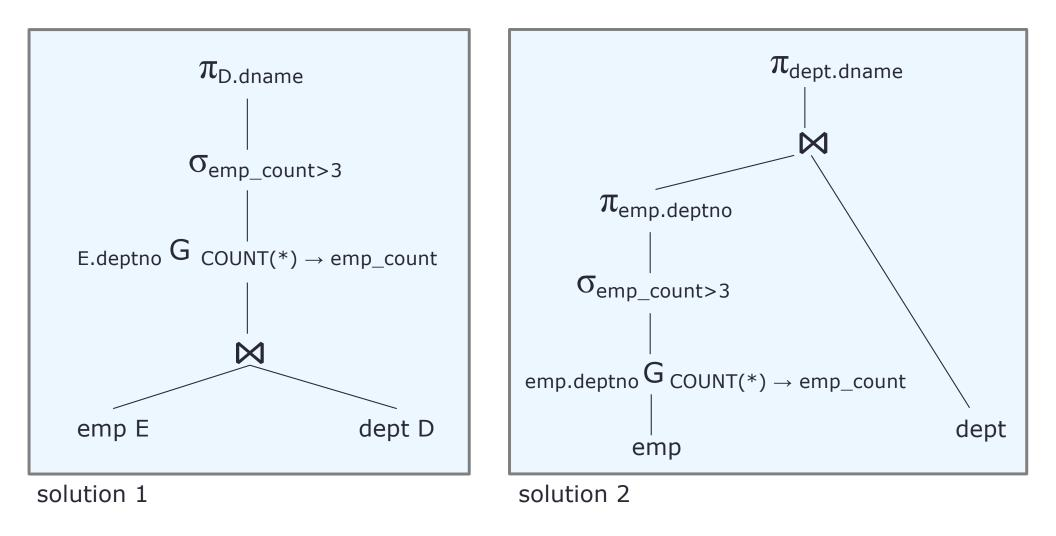
emp(empno, ename, job, mgr, hiredate, salary, comm, deptno)
dept(deptno, dname, loc)

Find the names of departments where more than three employees are working

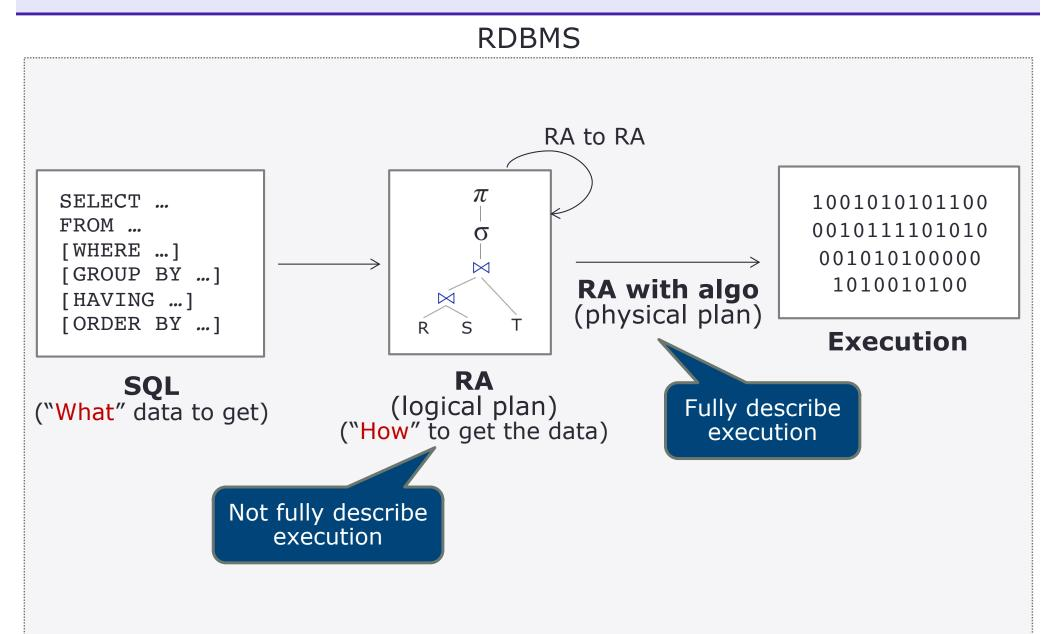


Review 2: SQL and RA (solutions 1 vs. 2)

Can you verify equivalence?

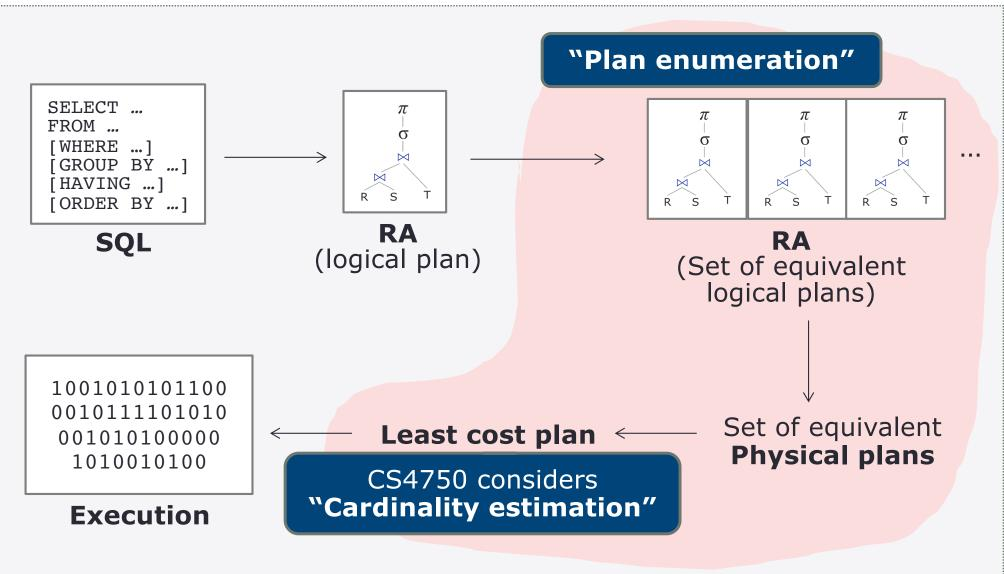


What's the Point of RA?



Overview: Query Processing

RDBMS

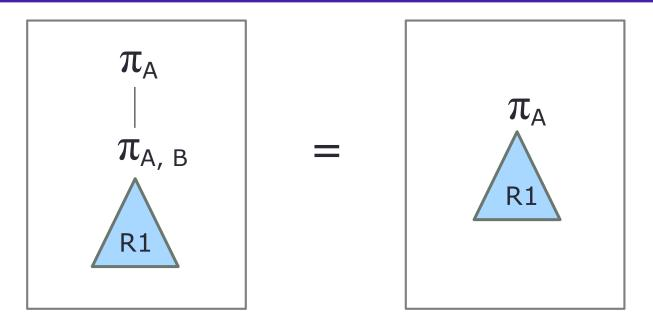


Plan Enumeration (RA to RA)

- Some queries can be expressed in different ways
- RA formulation of a query is important in query processing and optimization
 - RA specifies the order of operations
 - The order can largely determine how efficient the query plan will be
- Why RA equivalences?
 - Simplify queries
 - Make queries faster

Explore equivalent RA plans

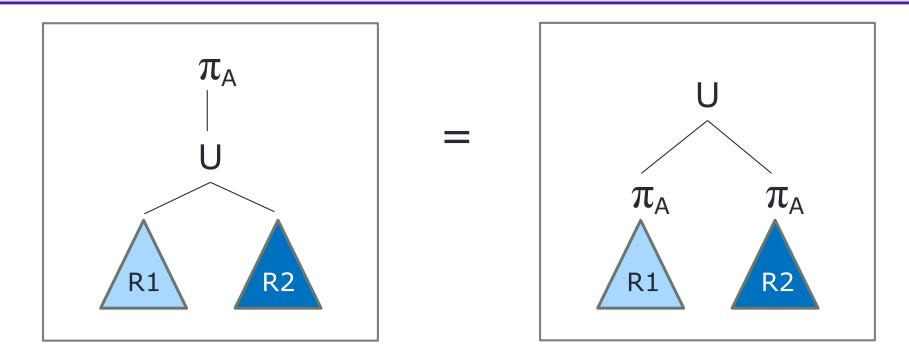
Simplify "Project"



Successive projects can reduced to the final project only the last project has to be executed

A and B are sets of attributes; R1 is a relation

"Project" and "Union"



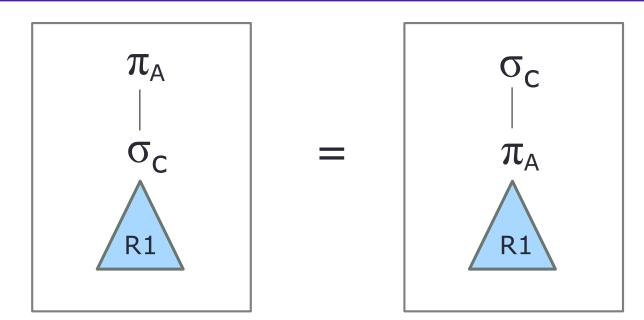
Make sure the schema matches

Note: this may not work with intersection or set difference

Project distributes over union

A is a set of attributes; R1 and R2 are relations

"Select" and "Project"

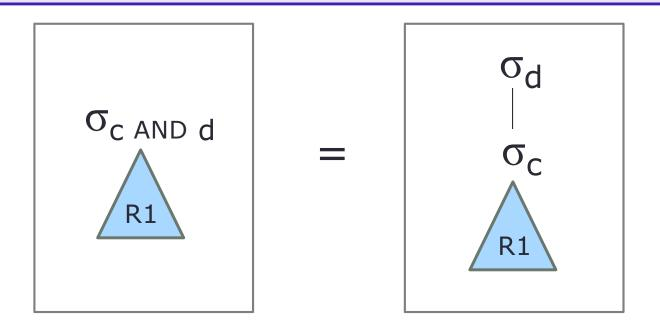


If *C* only references attributes in *A*

Select and project sometimes commute if the condition involves only the attributes in the project list

A is a set of attributes; C is a set of Boolean conditions; R1 is a relation

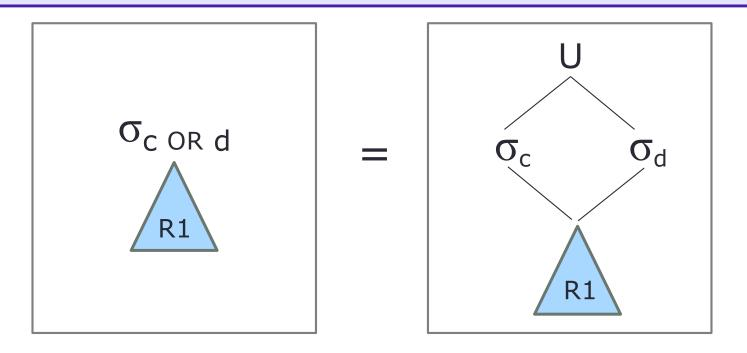
"Select" and "AND"



Conjunctive selects can cascade into individual selects $\sigma_{c \text{ AND } d}$ (R1)) = $\sigma_{d}(\sigma_{c}(R1))$

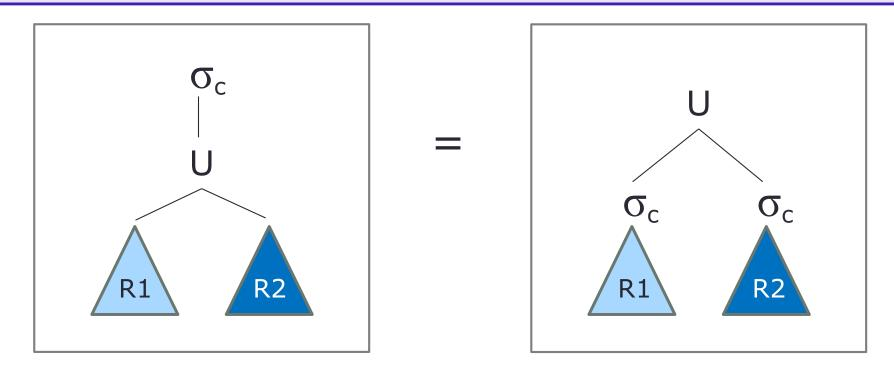
c and d are Boolean conditions; R1 is a relation

"Select" and "OR"



c and d are Boolean conditions; R1 is a relation

"Select" and "Union"

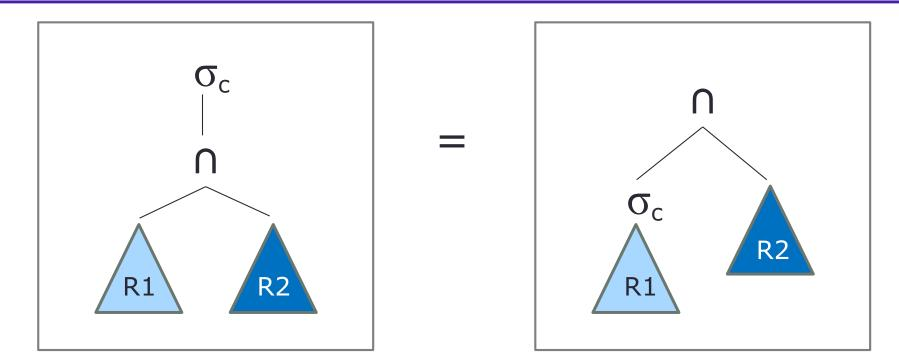


If *C* references attributes in *R1* and *R2*

Perform "Select" operation as early as possible

C is a set of Boolean conditions; R1 and R2 are relations

"Select" and "Intersect"

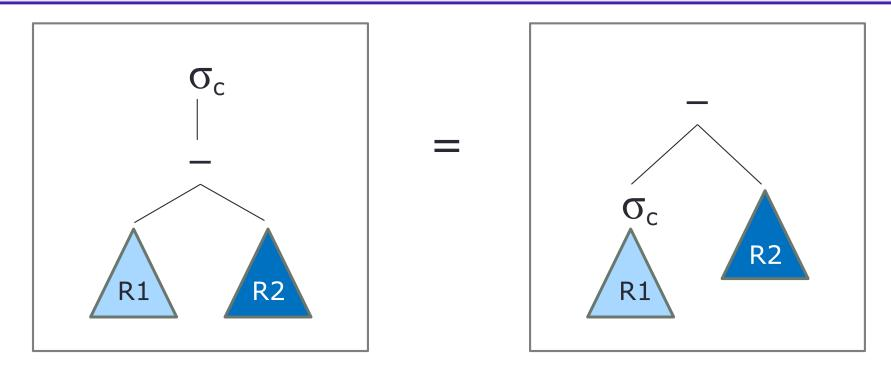


If *C* only references attributes in *R1*

Perform "Select" operation as early as possible

C is a set of Boolean conditions; R1 and R2 are relations

"Select" and "Difference"



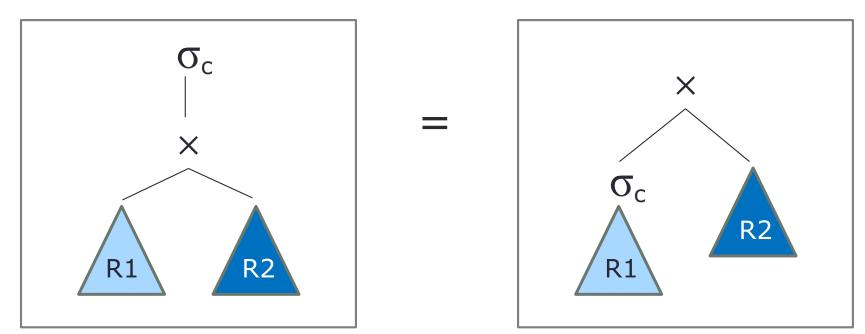
If *C* only references attributes in *R1*

Perform "Select" operation as early as possible

"EXCEPT" in SQL is equivalent to set "difference" in RA

C is a set of Boolean conditions; R1 and R2 are relations

"Select" and "Cartesian Product"



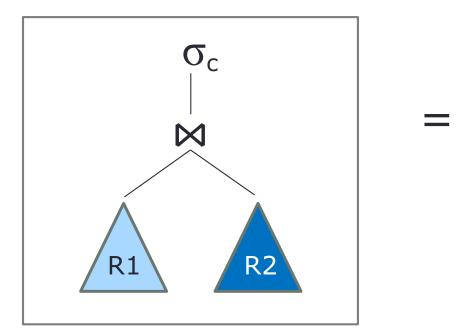
If *C* only references attributes in *R1*

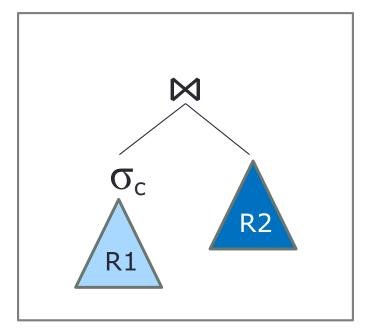
Select and product sometimes commute

Perform "Select" operation as early as possible

C is a set of Boolean conditions; R1 and R2 are relations

"Select" and "Join"





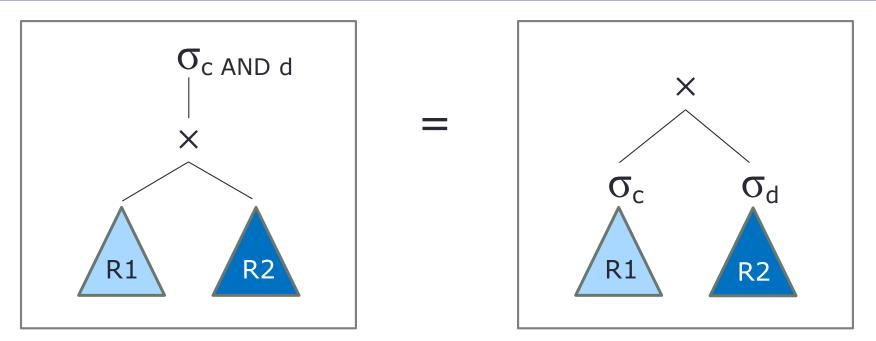
If *C* only references attributes in *R1*

Select and join sometimes commute

Perform "Select" operation as early as possible

C is a set of Boolean conditions; R1 and R2 are relations

"Select" and "Cartesian Product"



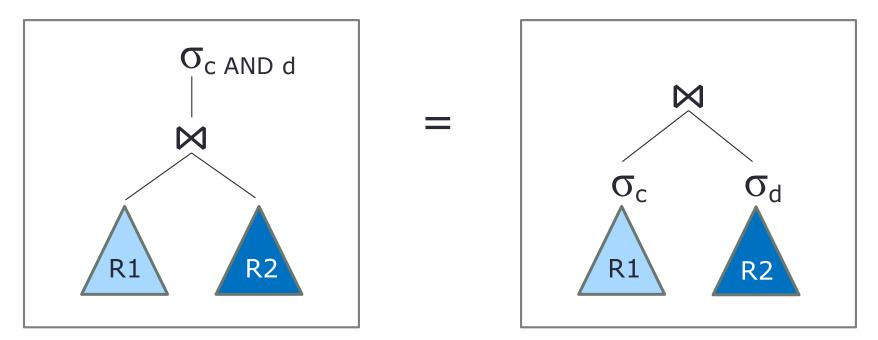
If *c* references attributes in *R1* and *d* references attributes in *R2*

Select sometimes distribute over product

Perform "Select" operation as early as possible

C is a set of Boolean conditions; R1 and R2 are relations

"Select" and "Join"



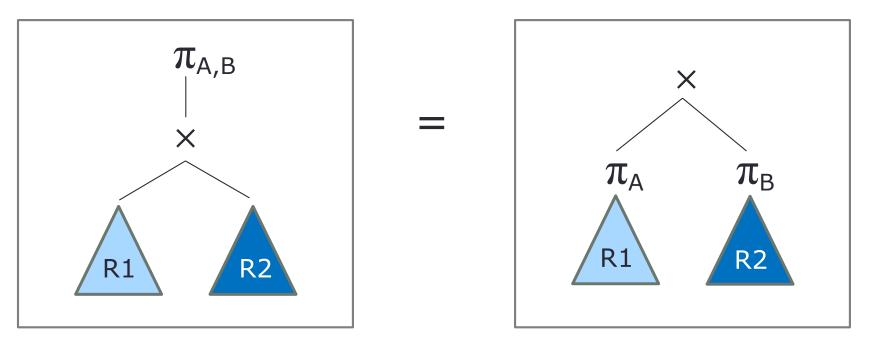
If *c* references attributes in *R1* and *d* references attributes in *R2*

Select sometimes distribute over join

Perform "Select" operation as early as possible

C is a set of Boolean conditions; R1 and R2 are relations

"Project" and "Cartesian Product"

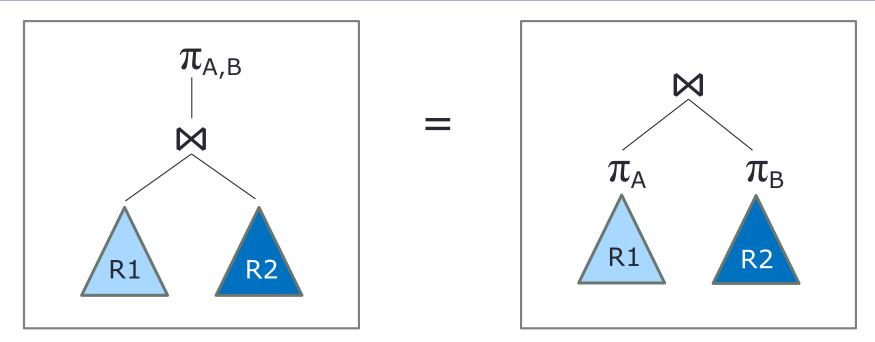


If A contains attributes in R1 and B contains attributes in R2

Project sometimes distribute over product

A and B are sets of attributes; R1 and R2 are relations

"Project" and "Join"

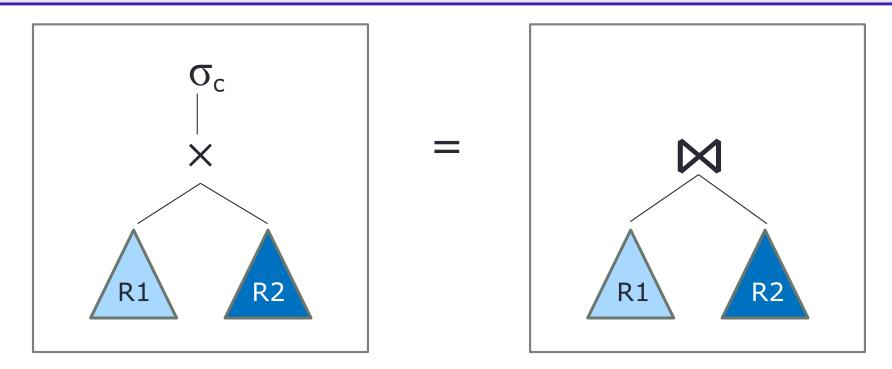


If A contains attributes in R1 and B contains attributes in R2

Project sometimes distribute over join

A and B are sets of attributes; R1 and R2 are relations

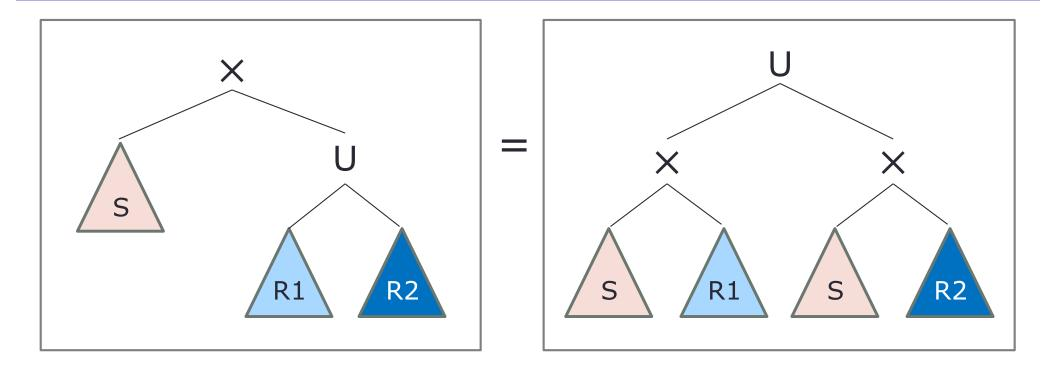
"Cartesian Product" and "Join"



Assume *C* contains attributes that are used to combine relations

C is a set of Boolean conditions; R1 and R2 are relations

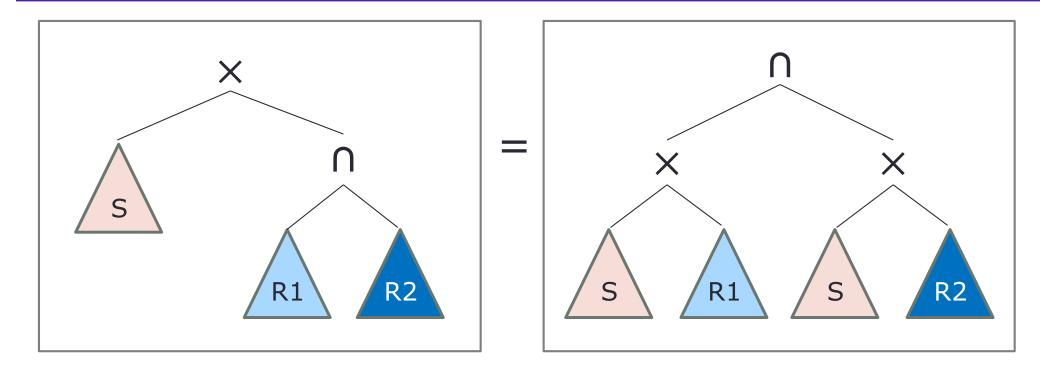
"Cartesian Product" and "Union"



R1, R2, and S are relations

Spring 2024 – University of Virginia

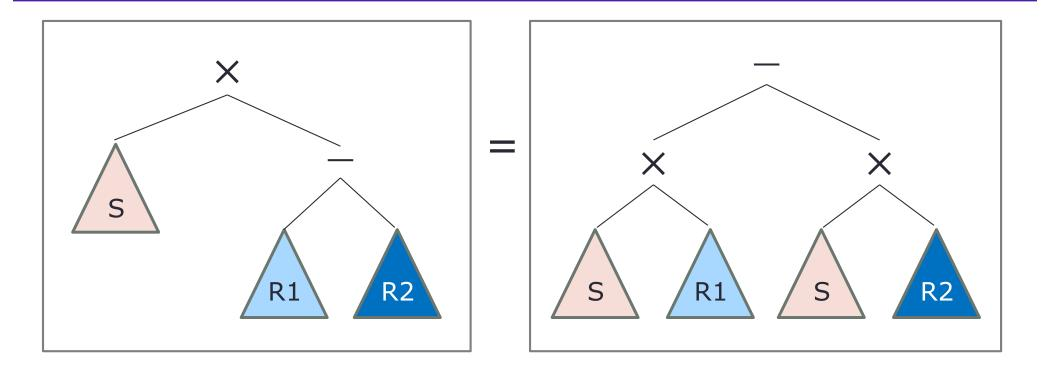
"Cartesian Product" and " Intersect"



R1, R2, and S are relations

Spring 2024 – University of Virginia

"Cartesian Product" and "Difference"



"EXCEPT" in SQL is equivalent to set difference in RA

R1, R2, and S are relations

Spring 2024 – University of Virginia

More RA Equivalences

• All joins and Cartesian products are commutative

 $R \times S = S \times R$ (mostly) $R \bowtie S = S \bowtie R$

• Joins and Cartesian products are associative

 $(R \times S) \times T = R \times (S \times T)$ $(R \bowtie S) \bowtie T = R \bowtie (S \bowtie T)$

• Select is commutative

 $\sigma_{c}(\sigma_{d}(R)) = \sigma_{d}(\sigma_{c}(R))$

• Union and intersection are commutative

R U S = S U R $R \cap S = S \cap R$

• Union and intersection are associative

 $(R \cup S) \cup T = R \cup (S \cup T)$ $(R \cap S) \cap T = R \cap (S \cap T)$

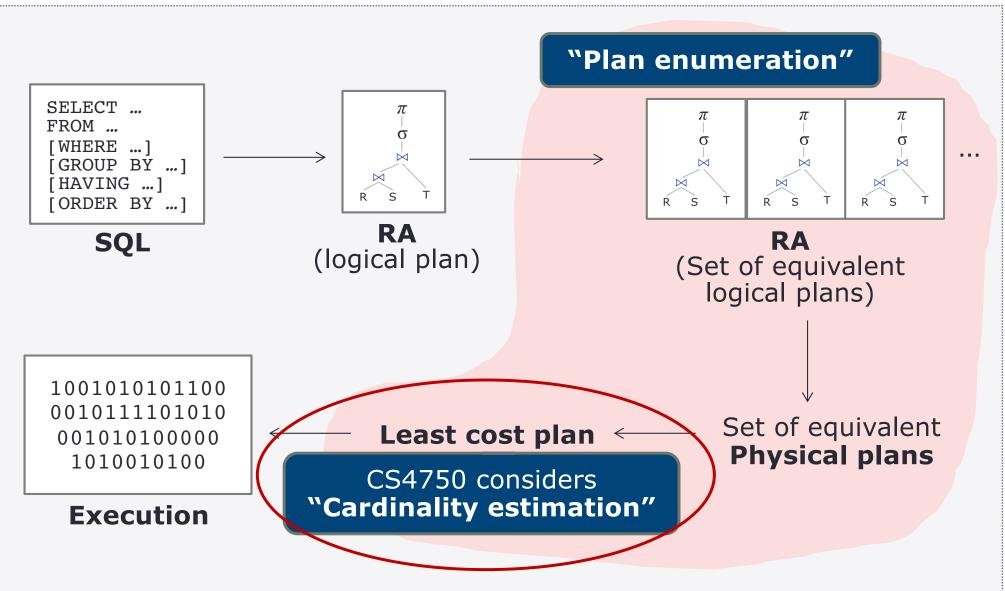
Plenty more equivalences

How to remember? Use the definitions

R, S, and T are relations

Overview: Query Optimization

RDBMS



revisit

Disclaimer

Cost estimation is an active research topic.

Equations and methods discussed here form a foundation of concepts, but usually cannot compare to a commercialized solution.

General Idea on Plan Selection

- Which equivalent RA leads to the most efficient algorithm?
- What algorithm should we use to implement each operation?
- How should the operations pass data from one to the other?

Depends on info available to the query optimizer

- Size of each relation
- Statistics (#blocks, #tuples, #distinct values for an attribute)
- Indexes
- Layout of data on disk

For this class, we assume

- Disk-based storage HDD
- Row-based storage tuples are stored contiguously
- HDD I/O cost (reading from disk) only considered
- Sequential disk reads
- A block can be read at once
- No data preloaded

Cardinality Estimation

Estimate the number of tuples in the output of each RA operator

Let's use the University database schema as a running example

Student (studId, lastName, fistName, major, credits)
Class (classNumber, facId, schedule, room)
Faculty (facId, name, department, rank)
Enroll (studId, classNumber, grade)

Estimation: SELECT

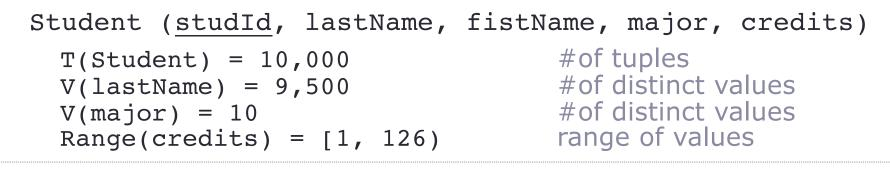
Assume we know the following information: Student (studId, lastName, fistName, major, credits) T(Student) = 10,000 #of tuples V(lastName) = 9,500 #of distinct values V(major) = 10 #of distinct values Range(credits) = [1, 126) range of values SELECT studId, lastName FROM Student $\pi_{studId, lastName}$

How many tuples do we expect this query to output?

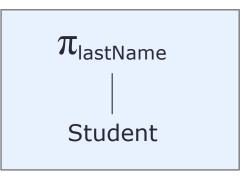
10,000

Estimation: DISTINCT

Assume we know the following information:



SELECT DISTINCT lastName FROM Student



How many tuples do we expect this query to output?

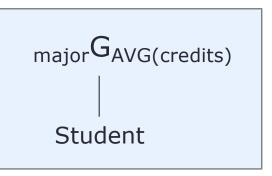
9,500

Estimation: AGGREGATE

Assume we know the following information:

```
Student (studId, lastName, fistName, major, credits)
T(Student) = 10,000 #of tuples
V(lastName) = 9,500 #of distinct values
V(major) = 10 #of distinct values
Range(credits) = [1, 126) range of values
```

SELECT major, AVG(credits) FROM Student GROUP BY major



How many tuples do we expect this query to output?

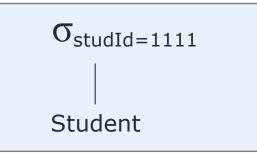
10

Estimation: WHERE Value

Assume we know the following information: Student (studId, lastName, fistName, major, credits) T(Student) = 10,000 #of tuples V(lastName) = 9,500 #of distinct values V(major) = 10 #of distinct values Range(credits) = [1, 126) range of values

```
SELECT *
FROM Student
WHERE studId = 1111
```

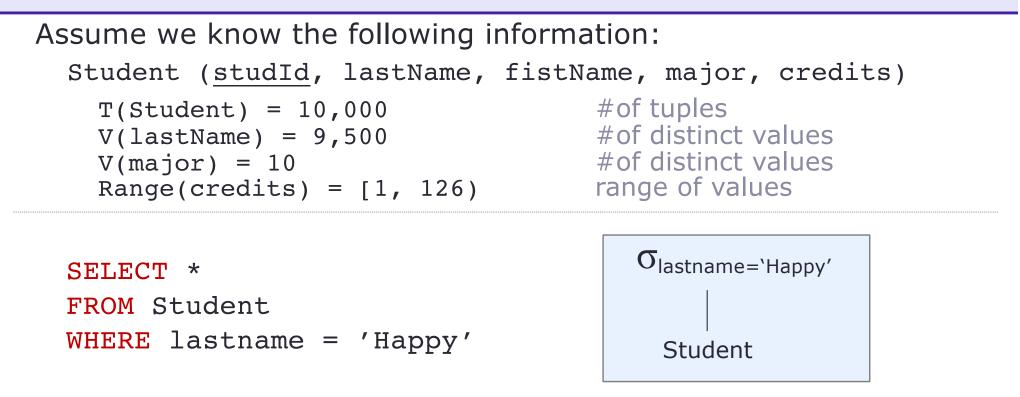
1



How many tuples do we expect this query to output? (assume that 1111 exists)

Spring 2024 – University of Virginia

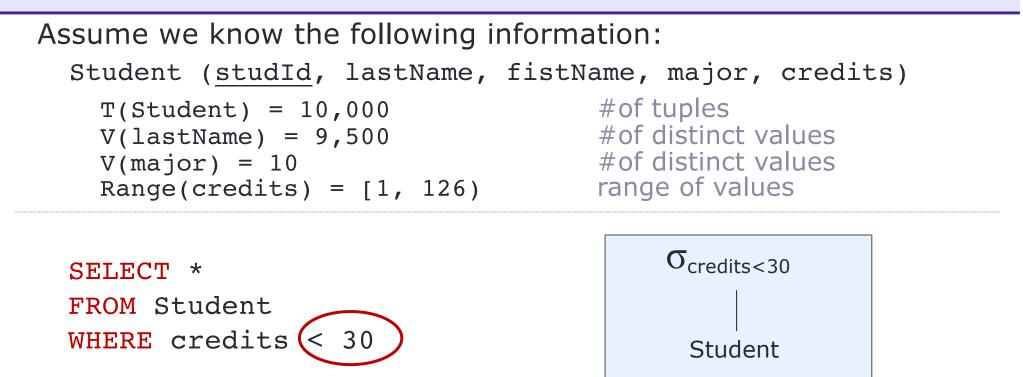
Estimation: WHERE Value



How many tuples do we expect this query to output? (assume distinct values uniformly distribute; constant 'Happy' exists; without assumption, estimate is impossible)

$$T(R) * \frac{1}{V(attr)} = 10000 * \frac{1}{9500} \approx 1.05 \text{ tuples}$$
Selectivity factor
$$Spring 2024 - University of Virginia = 0.000 + \frac{1}{9500} \approx 1.05 \text{ tuples}$$

Estimation: WHERE Range

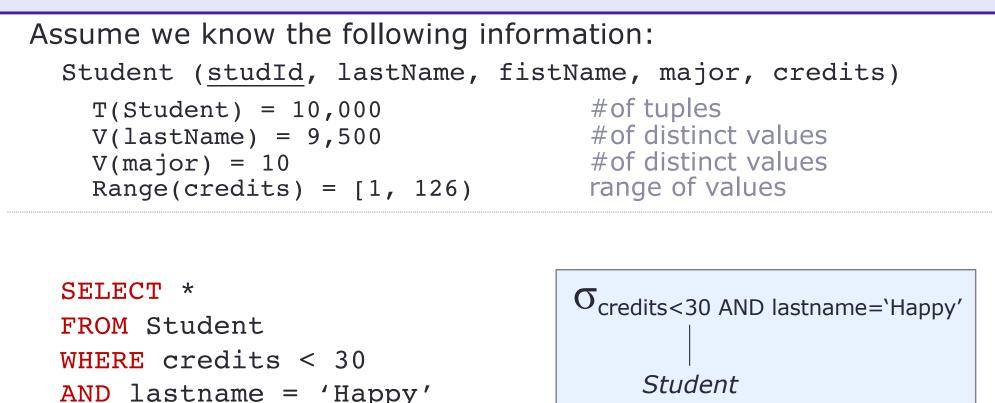


How many tuples do we expect this query to output? (assume uniformly distributed and continuous; without assumption, estimate is impossible)

$$T(R) * \underbrace{\frac{(\text{val} - \min)}{(\text{max} - \min)}}_{\text{max} - \min} = 10000 * \frac{(30 - 1)}{(126 - 1)} \approx 2320 \text{ tuples}$$

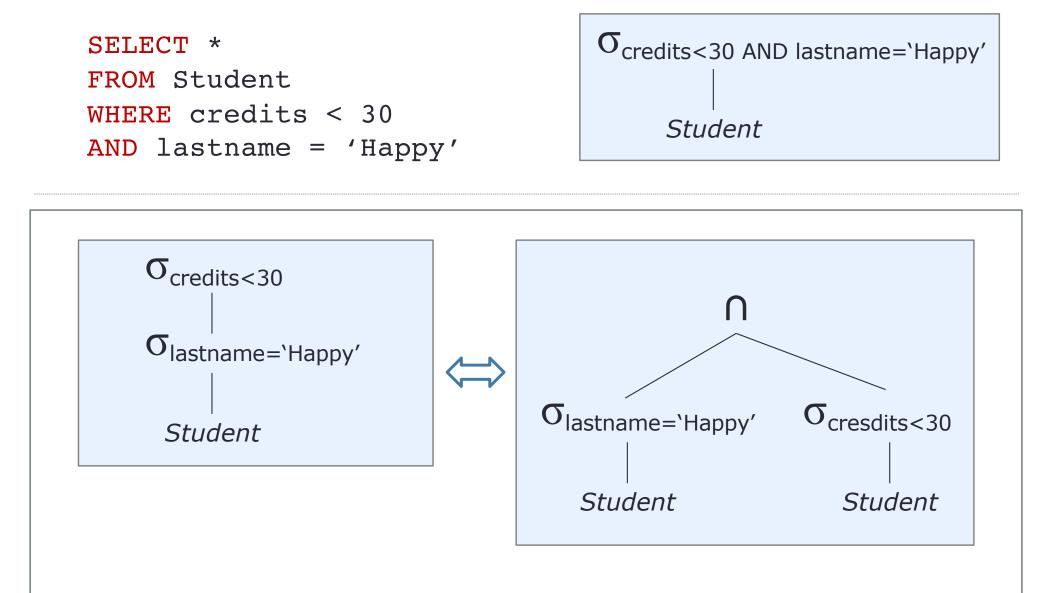
Selectivity factor = (selection range) / (total range)

Estimation: AND



How many tuples do we expect this query to output? (assume constants exist, distinct values uniformly distributed and continuous, 'Happy' exists; without assumption, estimate is impossible)

Estimation: AND (2)



Estimation: AND (3)

SELECT *
FROM Student
WHERE credits < 30
AND lastname = 'Happy'</pre>

σ_{credits<30} | σ_{lastname=`Happy'} | *Student*

How many tuples do we expect this query to output? – hard to say

- If conditions disjoint, 0 tuple result
 - E.g. no student with lastname 'Happy' has credits <30
- If conditions independent, there will be multiple estimates
 - E.g. lastname and credits are independent
- If conditions fully overlap, take minimum of estimates
 - E.g. all students with lastname 'Happy' have credits <30

Assume independent unless you know for sure full overlap

Estimation: AND (4)

SELECT *
FROM Student
WHERE credits < 30
AND lastname = 'Happy'</pre>

How many tuples do we expect this query to output? - hard to say

• If conditions disjoint, 0 tuple result

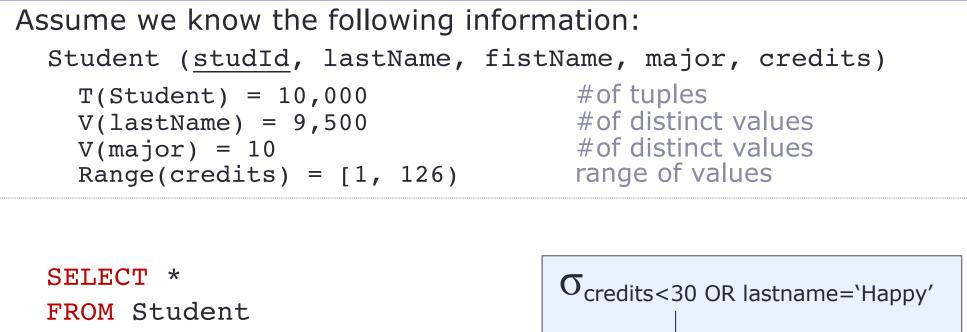
Selectivity factor

- If conditions independent, there will be multiple estimates
 ≈ 10000 * ((30-1) / (126-1)) * (1/9500) ≈ 0.244 tuples
- If conditions fully overlap, take minimum of estimates $\leq 10000 * \min\{(30-1)/(126-1),(1/9500)\} \approx 1.053$ tuples

(assume independent unless otherwise specified --- answer: 0.244 tuples)

= 0

Estimation: OR



FROP		tudent	-			
WHEF	RE	credit	S	<	30	
OR]	as	tname	=	′ E	Iappy'	

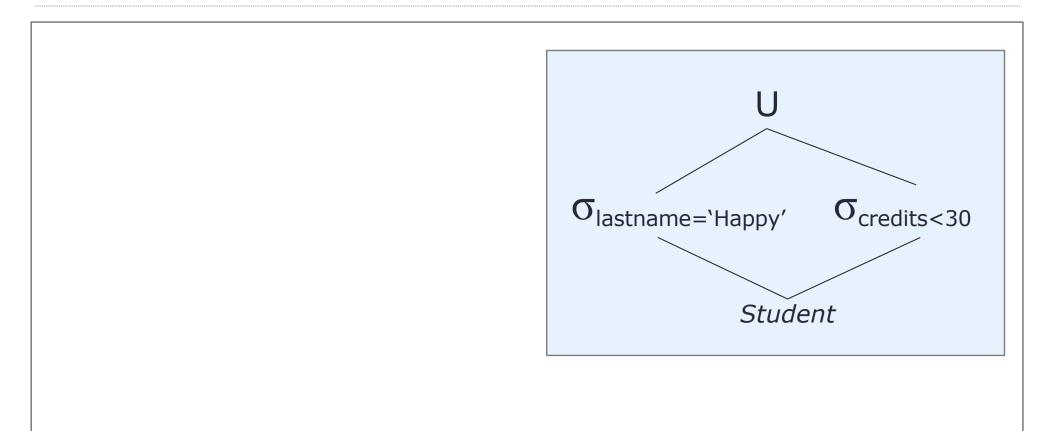
Student

How many tuples do we expect this query to output? (assume constants exist, distinct values uniformly distributed and continuous; without assumption, estimate is impossible)

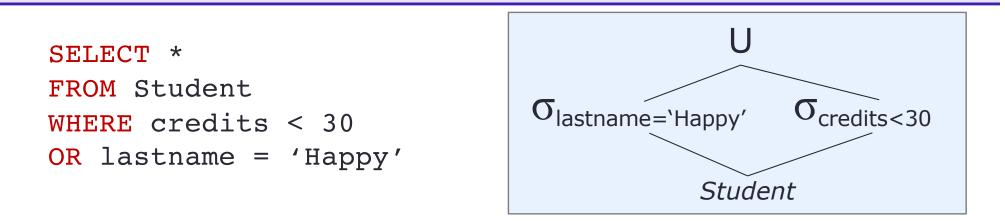
Estimation: OR (2)

SELECT *
FROM Student
WHERE credits < 30
OR lastname = 'Happy'</pre>

σ_{credits}<30 OR lastname=`Happy'



Estimation: OR (3)

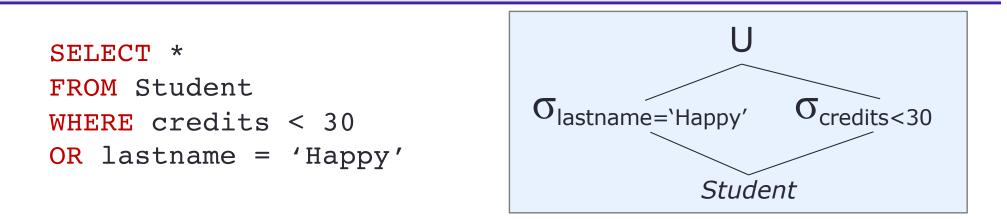


How many tuples do we expect this query to output? – hard to say

- If conditions disjoint, add estimates
 - E.g. no student with lastname 'Happy' has credits <30
- If conditions fully overlap, take maximum of estimates
 - E.g. all students with lastname 'Happy' have credits <30

Assume disjoint unless you know for sure full overlap

Estimation: OR (4)



How many tuples do we expect this query to output? - hard to say

• If conditions disjoint, add estimates

 $\leq 10000 * ((30-1) / (126-1)) + (10000 * (1/9500) \approx 2321 \text{ tuples}$

• If conditions fully overlap, take maximum of estimates $\geq 10000 * \max\{((30-1) / (126-1)), (1/9500)\} \approx 2320$ tuples

(assume disjoint unless otherwise specified --- answer: 2321 tuples)

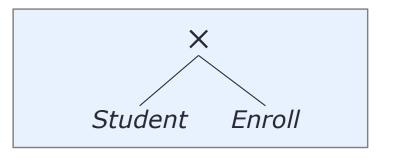
Selectivity factor

Estimation: Cartesian Product

Assume we know the following information:

```
Student (studId, lastName, fistName, major, credits)
                                      #of tuples
  T(Student) = 10,000
                                      #of distinct values
  V(lastName) = 9,500
                                      #of distinct values
  V(major) = 10
                                      range of values
  Range(credits) = [1, 126)
Enroll (studId, classNumber, grade)
                                      #of tuples
  T(Enroll) = 50,000
                                      #of distinct values
  V(studId) = 10,000
  V(classNumber) = 200
                                      #of distinct values
```

SELECT *
FROM Student, Enroll



How many tuples do we expect this query to output?

T(Student) * T(Enroll) = 10000 * 50000 tuples

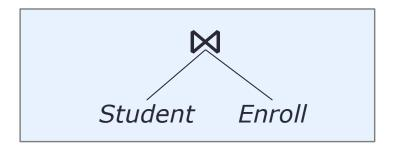
No selectivity factor (because no WHERE clause applied)

Estimation: JOIN

Assume we know the following information:

```
Student (studId, lastName, fistName, major, credits)
                                      #of tuples
  T(Student) = 10,000
                                      #of distinct values
  V(lastName) = 9,500
                                      #of distinct values
  V(major) = 10
                                      range of values
  Range(credits) = [1, 126)
Enroll (studId, classNumber, grade)
                                      #of tuples
  T(Enroll) = 50,000
                                      #of distinct values
  V(studId) = 10,000
  V(classNumber) = 200
                                      #of distinct values
```

SELECT * FROM Student NATURAL JOIN Enroll



How many tuples do we expect this query to output?

 $\leq T(Student) * T(Enroll)$ $\leq 10000 * 50000 tuples$ Can we do better?

Estimation: JOIN (2)

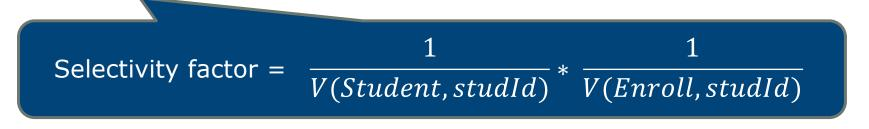
1. Start with Cartesian product

SELECT *
FROM Student, Enroll
WHERE Student.studId = Enroll.studId
T(Student) * T(Enroll)

σ_{Student.studId} = Enroll.studid X Student Enroll

- 2. Suppose there are studId in both relations that match
- 3. How many times does sid0 occur? (assume sid0 is studentId) How many tuples do we expect from





Estimation: JOIN (3)

- 4. How many distinct values of sid0s exist in the join?
 - If no overlap
 - 0
 - If full overlap
 - ≤ min{ V(Student, studId), V(Enroll, studId) }

Assume full overlap (~ one is a subset of the other)

5. Multiply (1), (3), and (4)

T(Student) * T(Enroll)

 $\frac{V(Student, studId) * V(Enroll, studId)}{V(Student, studId), V(Enroll, studId)} * \min\{V(Student, studId), V(Enroll, studId)\}$

Simplify to

T(Student) * T(Enroll)

max{V(Student, studId), V(Enroll, studId)}

Estimation: JOIN (4)

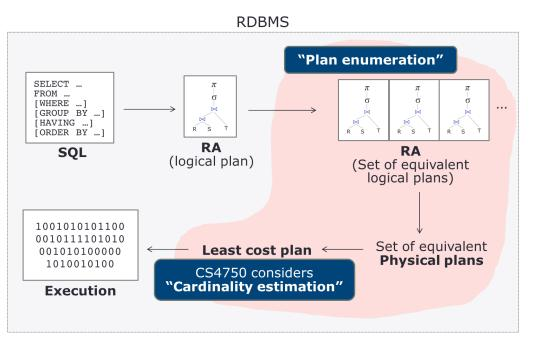
Assume we know the following information:

```
Student (studId, lastName, fistName, major, credits)
T(Student) = 10,000
V(lastName) = 9,500
V(major) = 10
Range(credits) = [1, 126)
Enroll (studId, classNumber, grade)
T(Enroll) = 50,000
V(studId) = 10,000
V(classNumber) = 200
#of distinct values
```

$$\frac{T(\text{Student}) * T(\text{Enroll})}{\max\{V(\text{Student}, \text{studId}), V(\text{Enroll}, \text{studId})\}} = \frac{10000 * 50000}{\max\{10000, 10000\}} = 50000 \text{ tuples}$$

Since we assume full overlap of studIds between Student and Enroll, we only need the studIds of the smaller relation

Wrap-Up



What's next?

• Indexing

- Cardinality estimation
- Real RDBMS uses sophisticated cost model
- Making inappropriate assumptions to estimate cardinality may lead to:
 - Inaccurate estimates
 - Optimization selects a slow plan
 - Slow query execution
- Be careful and document your assumptions